INCOMER 4P NSX MCCB
SHOWN WITH OPTIONAL
VIGI EARTH MODULE

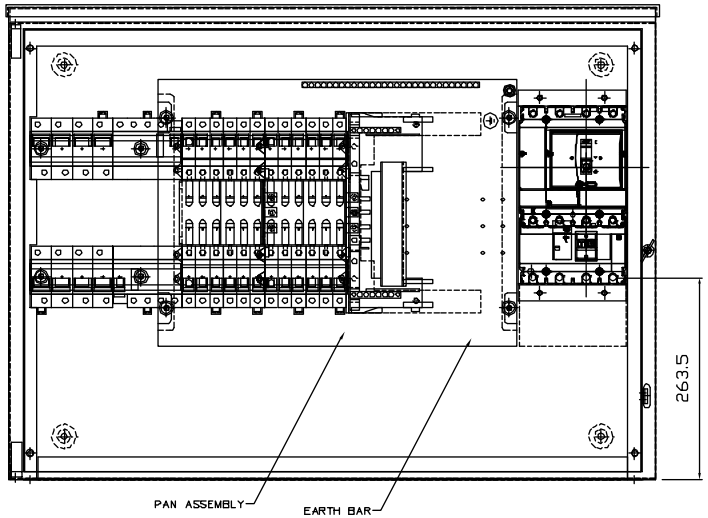

VIEW ON FRONT

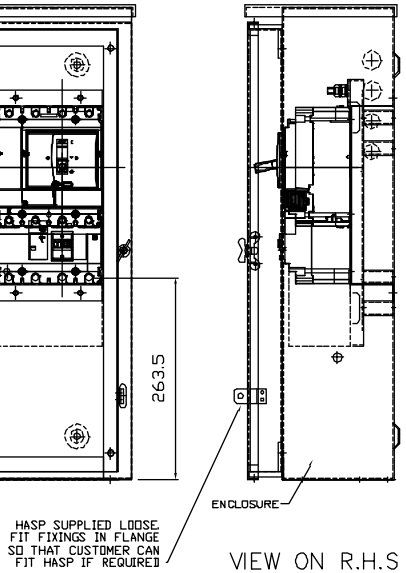

VIEW ON R.H.S

INCOMER TP NSX MCCB

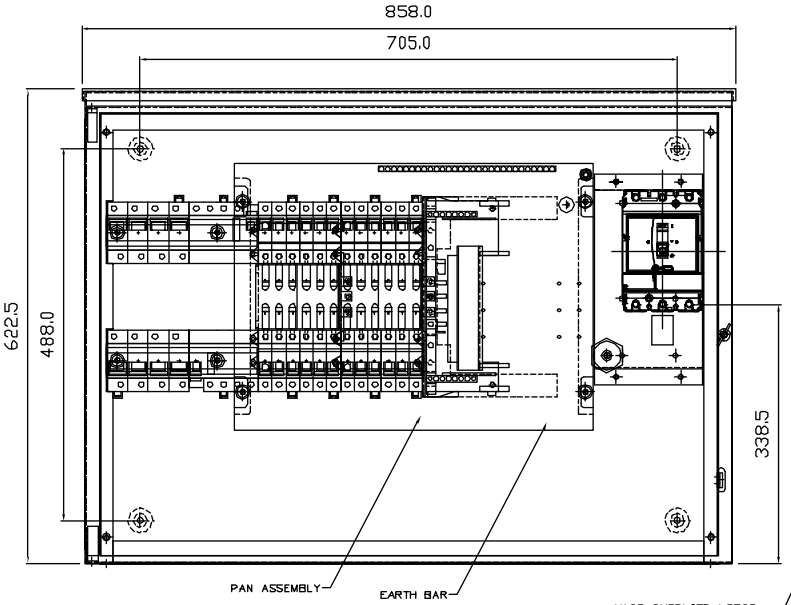

VIEW ON FRONT

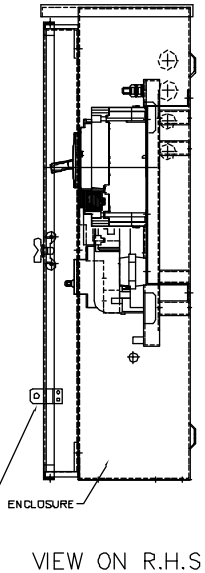

VIEW ON R.H.S

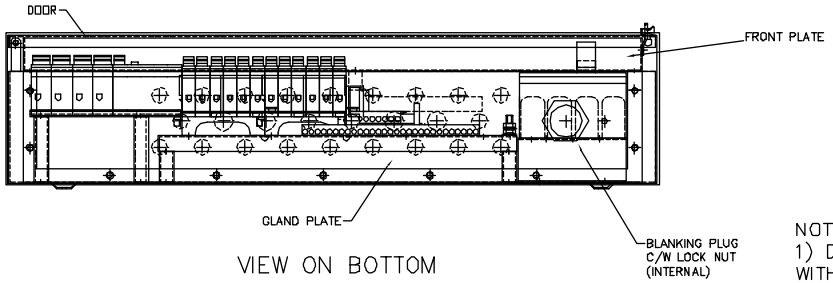

VIEW ON BOTTOM

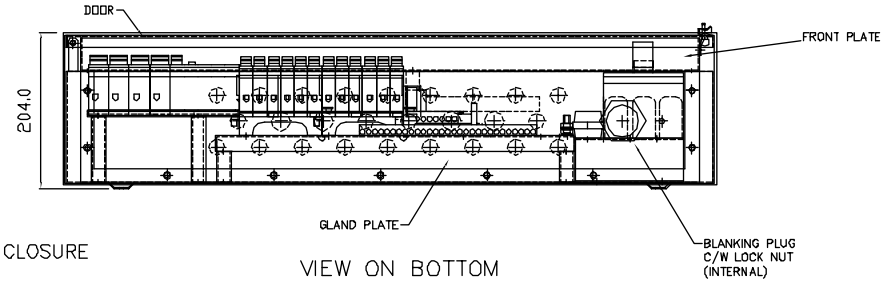

VIEW ON BOTTOM

FIG 1
LABEL POSITIONS
(1:10)

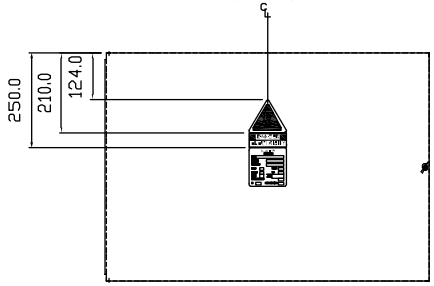

NOTES
1) DOOR SECURED TO ENCLOSURE WITH SPRING PINS.
2) PAN ASSEMBLY FIXED TO ENCLOSURE USING M5x12 PAN POZI FIXINGS TO F2
3)FRONT COVER HELD TO ENCLOSURE USING M6x16 PAN POZI FIXINGS TO F1 C/W CAPTIVATING NYLON WASHERS.
4)GLAND PLATES SECURED USING M6x20 HEX HEADS TO F6
5) REMOVE EARTH BAR AND STICKER FROM PAN ASSEMBLY AND DRILL TO FIT ON OPPOSITE SIDE (USE NEW EARTH STICKER)
6)FIT LARGE FLASH LABEL, DANGER ELECTRICITY LABEL AND RATING PLATE AS SHOWN IN FIG 1
7)LARGE FLASH & 'ISOLATE ELSEWHERE' LABELS FITTED CENTRALLY AT BOTTOM OF FRONT COVER (NOT SHOWN)
8)DISTRIBUTION SLOTS BLANKED OFF USING SAREL BLANKING STRIP (020141)

ISSUED BY DESIGN DEPARTMENT

CUSTOMER INFORMATION COPY

REV:	A	B	C	D
EDR:	4248	4587	4990	4993

UNLESS OTHERWISE STATED:–
ALL DIMENSIONS IN MM.
TOLERANCES TO H30052
FIXING STANDARD TO H30051
WIRING STANDARD TO H20051
WELDING STANDARD TO QAI 61.

DO NOT SCALE THIS DRAWING.
IF IN DOUBT, ASK

TITLE
GENERAL ASSY.
E3 ECONOMY MDA

MATERIAL: MILD STEEL
SIZE
REF. STANDARD
COPY ISSUED
ORIGINAL SCALE 1:5
DATE. 25.08.09
DRN. B.W.
CHKD.
APPD.

BLAKLEY ELECTRICS LIMITED
DRAWING No. B12922
REVISION D
SHEET 1 OF 1

A2

THIS DRAWING IS THE PROPERTY AND COPYRIGHT OF BLAKLEY ELECTRICS AND MUST NOT, WITHOUT THEIR WRITTEN CONSENT, BE PASSED ON, COPIED, OR USED FOR ANY OTHER PURPOSE.